



# **IT7600** High performance programmable AC power supply

# **APPLICATIONS**

- New energy
- Power electronics

- Military& Aerospace
- Testing organizations
- Home appliances
- Scientific research Institutions

Your Power Testing Solution



IT7600 series high performance programmable AC power supplies, adopt advanced digital signal processing technology, with frequency up to 10-5000 Hz, built-in all-round power meter and large-screen oscilloscope function. Power up to 54 kVA and support master-slave parallel. which can provide high-capacity single-phase or three-phase AC output. IT7600 has built-in arbitrary waveform generator to simulate the harmonic and a variety of arbitrary waveforms output; also has strong exchange measurement and analysis functions. IT7600 can be widely used in many areas, such as new energy, home appliances, power electronics, avionics, military, the development and application of IEC Standard test and so on.

#### **Features**

- 7" DSO function, which can display real-time waveforms of voltage and current under the single unit or parallel mode
- Built-in powerful single-phase or three-phase AC power meter
- Output frequency up to 10-5000 Hz, output variable rate of voltage or frequency is adjustable
- Maximum power up to 54 kVA
- Voltage up to 300 V / 600 V / 1200 V\*1
- Realize AC, DC, AC+DC output modes, AC+DC can realize simulating distortion of DC Voltage
- Simulate arbitrary waveform output, support CSV format to import waveform
- Built-in various waveform database
- Strong master-slave paralleling makes multi-module output equalized current synchronously
- Support single / three-phase output, and can simulate unbalanced three phase output \*2
- Strong harmonic simulation capability, up to 50th harmonic simulation\*3
- Strong harmonic analysis function, which can measure up to 50th voltage and current harmonic\*3.

- List mode can simulate civil use AC network, achieve simulation of instantaneous power interruption
- The output waveform start / stop phase angle can be set
- Support remote sense compensation function, which can improve measurement accuracy
- Relay Ctrl output function, which can achieve electrical isolation between DUT and the source
- Sweep function, which can test the efficiency of switching power supply andcatch the voltage and frequency when reaching maximum power point
- OTP, OCP (Including peak and rms values), OVP, OPP
- Built-in USB / RS232 / LAN / GPIB / CAN communication Interface
- USB on the front panel can achieve importing and exporting file functions and data storage function

<sup>\*1 600</sup> V / 1200 V coming soon, stay tuned!

<sup>\*2</sup> IT7622 / 7624 / 7626 can parallel multiple units to achieve single / three-phase output. IT7627 / 7628 can achieve single / three-phase switching output.

<sup>&</sup>lt;sup>\*3</sup> 10 Hz-500 Hz.

IT7600 Series High performance programmable AC Power Supplies

# **Applications**

## New energy

Car charger, AC charging station

## Military aerospace

Electronic instrument, GPS, airport ground facilities, radar, communications equipment, IF power applications





## Power electronics

transformers, AC fans, UPS, AC motors

# Scientific research, institutions, laboratories, testing organizations

AC-DC power adapter testing, electromagnetic compatibility testing



air conditioners, microwave ovens, refrigerators, coffee machines

## Office and computer equipment

fax machines, shredders, printers and so on





Model	Voltage (V)	Current (A)	Power (VA)	Phase
IT7622	300	6	750	1φ
IT7624	300	12	1.5 k	1φ
IT7626	300	24	3 k	1φ
IT7627	300	72	9 k	1φ or 3φ
IT7628L	300	18	13.5 k	3φ
IT7628	300	144	18 k	1φ or 3φ
IT7630	300	36	27 k	3φ
IT7632	300	48	36 k	3φ
IT7634	300	60	45 k	3φ
IT7636	300	72	54 k	3φ

IT7600 Series High performance programmable AC Power Supplies

#### 7" DSO function

Display real-time waveforms of voltage and current under the stand-alone or parallel mode

IT7600 series high-power AC / DC power supply provide a powerful oscilloscope function by the 7" large screen. Built-in high-speed sampling measurement design realizes the display of real-time voltage and current curves. When multi-units are paralleled, IT7600 can display the status of all paralleled units, instantaneous analysis is available without an oscilloscope.



#### Application: testing the inductive, capacitive or resistive products

- When testing the inductive, capacitive or resistive products, the voltage and current will have phase difference.
- The IT7600 series can not only display real-time data, but also select the desired waveform on the screen for observation. And through the shortcut keys to save the picture to the peripheral storage disk, it is convenient for data and waveform analysis, simpler and more efficient.

#### Application: UPS test

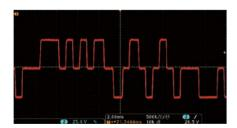
- Standard test: YD-T 1095-2000
- Test equipment: IT7600 series high power AC power supply, IT8600 series AC / DC electronic load.
- Test content: adjust the AC input voltage and change within the scope of the standard to see if the UPS can meet the indicators related to input voltage changes.

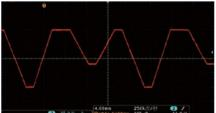


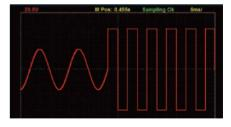
# Simulate arbitrary waveform output

#### AC voltage and DC voltage deviation simulation

IT7600 series high power AC / DC power supply provide AC voltage and DC voltage deviation simulation functions, and can simulate arbitrary waveform output.



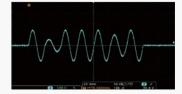




#### Application: IEC 61000-4-11 test

■ IT7600 series also can simulate IEC 61000-4-11 to do test for voltage transient drop, short circuit interruptions and voltage variations items.





IT7600 Series High performance programmable AC Power Supplies

# Output frequency up to 10-5000 Hz

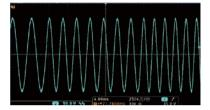
#### Output variable rate of voltage or frequency is adjustable

IT7600 series high-power AC / DC power supply output frequency is adjustable during 10-5000 Hz. IT7600 series have a wide range of applications, which not only to meet the low-frequency demand for general commercial industry, but also can be used for high frequency aerospace and military application.

IT7600 series allows users to set their own output fluctuation rate of voltage or frequency, so that the voltage or frequency regularly reach the set value step by step. It is more accurate to verify the product operation scope and also can reduce surge current of DUT when starting up.









Output frequency is incremented

Output voltage is incremented

#### Application: Surge current test

Measure surge current can check whether AC switch, rectifier bridge, fuse and EMI filter exceed the allowable current value. Repeated switch loop, AC input voltage should not damage the power supply or cause the fuse blown.

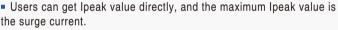
#### Traditional measure method:

Oscilloscope + sampling resistor (power and pressure is enough large) Disadvantages: high cost, complex wiring, need further analysis.



#### ITECH measuremethods:

Only need one IT7600 series AC / DC power supply Advantages:



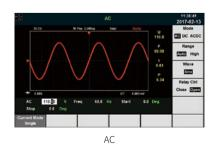


 IT7600 can be set output slew rate of voltage or frequency, so that the voltage or frequency can reach the set value step by step, reducing the surge current when starting up.

# Achieve AC, DC, AC+DC output modes

#### AC+DC can achieve offset simulation of DC Voltage

IT7600 series high-power AC / DC power supply can achieve AC, DC, AC + DC output modes, not only provide pure AC / DC output, but also can provide AC + DC output mode to expand application and test DC bias components.







IT7600 Series High performance programmable AC Power Supplies

# Support CSV file to import waveforms

Import a CSV file via the USB interface to generate a waveforms output

The user can edit the waveform output by the panel LIST function or can import a CSV file via the USB interface to generate waveform output. At the same time, IT7600 series provides external ± 10 V analog interface, users can choose separate AM and FM amplitude modulation to receive external signal source.



## List mode

List mode can simulate civil use AC network, achieve simulation of instantaneous power interruption

IT7600 series high-power AC / DC power supply provide users a simple way to achieve the output parameters changing gradually or continuously through STEP mode and LIST mode. The amplitude of output voltage, frequency, phase, waveform and other parameters can also be output by controlling the internal trigger or external trigger of the instrument. Thus you can simulate a variety of power instantaneous power interruption, surge, ramp and other characteristics.



Surge wave

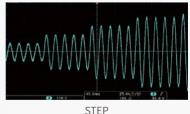


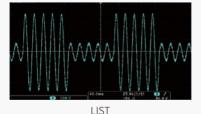
Trap wave

#### Application: List mode can simulate civil use AC network

Users can edit and simulate the situation of various power interference by IT7600 series high-power AC / DC power supply panel or program-controlled software.

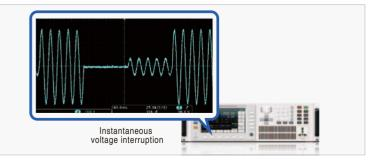






Application: Simulation of instantaneous power interruption

■ IT7600 series high-power AC / DC power supply can also effectively simulate a variety of power off.




IT7600 Series High performance programmable AC Power Supplies

## Built-in abundant waveform database

Recall by menu and display the selected waveform on the LCD screen

IT7600 series high power AC / DC power supply provide built-in a variety of different types of waveforms, such as triangle wave, sine wave, surge at peak, trap wave, and other waveforms, the user can recall by menu and display the selected waveform on the LCD screen.





Square wave

Sawtooth wave





Triangle wave

Sine waveform

## Strong harmonic analysis function

## Voltage / current harmonic measurement

IT7600 high-power AC power supply is with powerful function in harmonic analysis, including harmonic measurements for voltage and current. For harmonic measurements, when frequency is 10-500 Hz, IT7600 can test 50th; when it's above 500 Hz, then 20th. In harmonic mode, it can do tests for U / I THD (Voltage / Current Total Harmonic Distortion) factors, as well as Phase tests. Besides, IT7600 can do multiple harmonic measurements, the results are displayed in list or histogram, so that the test results are more clear.





## Application: Car charger power supply equipment parameters testing

■ ITECH takes QC / T 895-2011as standard, adopting IT7600 high power AC source to verify that the input voltage and current to see whether the car charger power supply unit is suitable for the standard test requirements.

#### Take IT7627 as a sample:

Maximum current output can reach 36A at 220 V / 50 Hz output, which is higher than the standard requirement 32 A; When testing input voltage and frequency range, the output range is up to 300 V / 5 kHz / 9 kVA / 36 A, also far exceeded the QC / T895-2011 test requirements.



IT7600 Series High performance programmable AC Power Supplies

# Built-in powerful AC power meter

Built-in powerful single-phase or three-phase AC power meter

IT7600 series high power AC / DC power supply is equipped with 16-bit high-precision measuring design, with the built-in powerful single-phase or three-phase AC power meter, it can accurately measure a variety of parameters, including rms voltage, rms current, output frequency, active power, and power factor. Users need no more a power meter, save the

#### 50.0 Hz 3.54 ΡF CF test cost, and shorten the complex connection operation time. a 0.42 Ptot

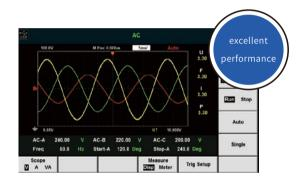
# Support single / three-phase output

#### Simulate unbalanced three phase output

IT7600 series high performance programmable AC / DC power supply supports single / three-phase output and can achieve test applications for three-phase AC power supply. Users can achieve Y-type and  $\Delta$ -type connections according to actual requirements.

- IT7627 / IT7628 Support one key to switch single / three-phase output through the panel or software, easy to operate.
- IT7622 / IT7624 / IT7626 can also achieve three-phase AC power test applications through multiple paralleling.
- IT7628L / IT7630 / IT7632 / IT7634 / IT7636 support three-phase output.

When IT7600 series realize three-phase output, IT7600 can simulate unbalanced three-phase output, expanding the scope of application.



50.0

0.46

AC DC ACDO

Auto High

0.46

0.74

0.46

220.05

## Application:aircraft power supply environment simulation test, power supply parameter test

- When testing inductive, capacitive or resistive products, the aircraft power supply system is an important guarantee for safe flight. The steady-state behavior of the power supply determines whether the power supply can provide the required power in the normal, abnormal, and emergency steady-state conditions.
- ISO 1540: 2006

IT7600 series can simulate unbalanced three-phase voltage output, harmonic synthesized output, voltage mutation waveform output, frequency mutation waveform output, meet ISO1540: 2006 test requirement.

GJB 5189-2003

IT7600 series can test the real-time actual parameters of power supply under a variety of situations, meet GJB 5189-2003 aircraft power supply parameter test requirement.



# Strong harmonic simulation capability

#### Up to 50th harmonics

IT7600 series high-power AC / DC power supply has strong harmonic simulation capability, up to 50th harmonics. Within 10-500 Hz, IT7600 can measure 50th voltage and current harmonic. Exceed 500 Hz, IT7600 can test 20th voltage and current harmonic.







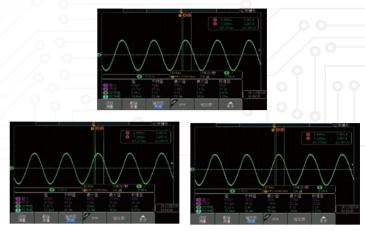
IT7600 Series High performance programmable AC Power Supplies

# Strong master-slave paralleling function

#### Using power in more flexible way

The IT7600 AC / DC power supply models provide the strong (Master-Slave) parallel operation function, which enable users to extend the current / power output ability to save cost. During parallel connection operation, it only requires the setting on Master unit, and the slave unit will be controlled by the master unit automatically. This function greatly simplifies the paralleling operation.

IT7600 series have built-in synchronous On / Off input and output signals, which ensures the synchronization and equalized current output on multi modules synchronously.

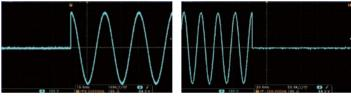


IT7600 after paralleling of 3 sets, each unit will share the test current averagely

# Settable start / stop phase angle of output waveform

## Angle range: 0~360°

IT7600 series high-power AC / DC power supply can set the start phase and stop phase of the sinusoidal output waveform to meet the test requirements under different test conditions. The start phase and the stop phase are set from 0 to 360°. Inrush current of products can be tested by adjusting the phase angle, which can be applied to test switching impact current and debug rectifiers.



90° starting phase angle

coordinate display

90° stop phase angle

#### Application: inrush current test

Inrush current, also called as instantaneous high current, is generally caused by the inductive or capacitive electronics of the

Inrush current of products can be tested by adjusting the phase angle, which can be applied to test switching impact current and debug rectifiers.

## **Vector function**

#### Display each phase harmonic parameter and single harmonic

IT7600 series high power AC power source realize vector function under three-phase mode. Users only need to press the [Vector] key on the front panel, so that can enter the vector measurement interface. Users can observe the vector diagram of the harmonic function parameter values in each phase, and select the single harmonic to be displayed by rotating the knob.

# Current measured parameters 3.1244W PF 0.0000 %r 0.0 39.769 0.1351 0.0284 I-PHASE 0.00 Single harmonic The maximum

phase vector value

**Your Power Testing Solution**IT7600 Series High performance programmable AC Power Supplies

# Specification

Model		IT7622	IT7624	IT7626		
			AC Input			
Voltage		220 Vac±10% or 110 Vac±10%	220 Vac±10% or 110 Vac±10%	220 Vac±10%		
Phase -			1φ			
requency			47-63 Hz			
Max current		20 A / 40 A	30 A / 60 A	60 A		
Power factor			0.7 (typical)			
			AC Output			
Max output powe		750 VA	1.5 kVA	3 kVA		
Voltage	Range	High: 2-300 V; LOW: 1-150 V; Auto: 1-150 V / 2-300 V;				
	Resolution	10 mV				
	Accuracy*1	± 0.2%+ (0.2%+0.2%×Kfreq)×FS <sup>-2</sup>				
	(rms)	0-6 Arms (1-150 Vac)	0-12 Arms (1-150 Vac)	0-24 Arms (1-150 Vac)		
current	` '	0-3 Arms (2-300 Vac)	0-6 Arms (2-300 Vac)	0-12 Arms (2-300 Vac)		
	(peak)	0-18 Apeak (1-150 Vac)	0-36 Apeak (1-150 Vac)	0-72 Apeak (1-150 Vac)		
		0-9 Apeak (2-300 Vac)	0-18 Apeak (2-300 Vac)	0-36 Apeak (2-300 Vac)		
Output frequenc	у		10-5000 Hz			
Output phase		1φ				
Fotal harmonic o	distortion*3	≤0.5% at 10-500 Hz (Resistive Load)				
		≤2% at 501-5000 Hz (Resistive Load)				
Crest factor			3			
ine regulation		≤0.1% FS (Resistive Load)				
oad regulation		≤0.5% FS (Resistive Load)				
Dynamic respon	se time		≤100 µs (typical)			
			DC Output			
Max output powe	er	375 W	750 W	1.5 kW		
oltage output		± 212 V / ±424 V <sup>*6</sup>	± 212 V / ±424 V' <sup>6</sup>	± 212 V / ±424 V <sup>*6</sup>		
oltage resolutio	on		10 mV			
oltage output and	d readback accuracy		± (0.2%+0.2% FS) <sup>-7</sup>			
Current range		3 A / 1.5 A	6 A / 3 A	12 A / 6 A		
Current resolutio	on		10 mA			
Current readback accuracy			± (0.3%+0.3% FS) <sup>7</sup>			
Power meter acc	curacy		± (0.4%+0.4% FS) <sup>7</sup>			
/oltage ripple	(peak)		300 mVp-p			
voltage ripple	(rms)	150 mVrms				
			Meter			
	Range		0-300 Vac			
AC Voltage	Resolution		10 mV			
	Accuracy		± (0.2%+0.2% FS)			
AC Current	Range	0-6 Arms	0-12 Arms	0-24 Arms		
	Resolution		10 mA			
rms)	Accuracy	± 0.3%+(0.3%+0.2%×Kfreq)×FS <sup>-2</sup>				
AC ourrent	Range	0-18 Apeak	0-36 Apeak	0-72 Apeak		
AC current	Resolution		10 mA			
(peak)	Accuracy		± 0.3%+(0.3%+0.2%×Kfreq)×FS*2			
Power	Resolution	10 mW				
	Accuracy		± 0.4%+(0.4%+0.2%×Kfreq)×FS*2			
Phase degree	Range		0-360°			
	Resolution	1°				
	Accuracy	± 1°(45-65 Hz)°s				
Frequency	Range	10-5000 Hz				
	Resolution	0.1 Hz				
	Accuracy	± 0.1%+0.1 Hz (10 Hz-999.9 Hz) / ± 0.1%+1 Hz (1 kHz-5 kHz) <sup>-4</sup>				
			Others			
lata face			GPIB / USB / LAN / RS232 / CAN			
Interface			3D., 33D, L, NOLUL / 0/ III			

IT7600 Series High performance programmable AC Power Supplies

# **Specification**

opecificatio Model		IT7627	IT7628			
woder		117 <b>627</b> AC Ir				
Voltage			•			
Phase		380 Vac±10%(Y) 3φ				
Frequency		47-63				
Max current		60 A	120 A			
Power factor		0.7 (ty				
- Well lactor		AC O	•			
Output phase		1φ or				
Max output powe	r	9 kVA	18 kVA			
Max output power (Each phase)		3 kVA	6 kVA			
	Range	High: 2-300 V; LOW: 1-150 V; Auto: 1-150 V / 2-300 V;				
Voltage	Resolution	11gii. 2-300 V, 25W. 1-130 V, Auto. 1-130 V, 2-300 V,				
Voltage	Accuracy*1	± 0.2%+(0.2%+Kfreq)×FS <sup>-2</sup>				
Max current	RMS	72 A / 36 A (1φ) / 24 A / 12 A (3φ) <sup>*8</sup>	144 A / 72 A (1φ) / 48 A / 24 A (3φ)*			
max current (1φ)	Peak(CF=3)	216 A / 108 A (1φ) / 72 A / 36 A (3φ) <sup>*8</sup>	432 A / 216 A / 144 A / 72 A (3φ) <sup>*8</sup>			
ι Ψ) Output frequency		10-500i				
Fotal harmonic di		≤0.5% at 10-500 Hz (Resistive Load) /				
Crest factor		3 3				
Line regulation						
Load regulation		· ·				
Dynamic respons	se time	≤0.5% FS (Resistive Load) ≤200 μs (typical)				
		DC 0				
Max output powe	r	4.5 kW	9 kW			
Voltage output		± 200 V /:				
Voltage resolution		10 n				
Voltage output and readback accuracy		± (0.2%+0				
Current range		36 A / 18 A	72 A / 36 A			
Current resolutio	n	10 n				
Current readback		± (0.3%+0				
Power meter acc		± (0.4%+0	•			
Voltage ripple peak / rms		500 mVp-p / 200 mVrms	600 mVp-p / 300 mVrms			
		Met				
	Range	0-300				
AC Voltage	Resolution	10 mV				
	Accuracy	± (0.2%+0.2% FS)				
	Range	0-72 Arms 0-144 Arms				
AC Current	Resolution	10 mA				
(rms)	Accuracy	± 0.3%+ (0.3%+0.2%×Kfreq)×FS <sup>-2</sup>				
AC current (peak)	Range	0-216 Apeak	0-432 Apeak			
	Resolution	10 mA				
	Accuracy	± 0.3%+ (0.3%+0.2%×Kfreq)×FS <sup>-2</sup>				
Power	Resolution	10 mW				
	Accuracy	± 0.4%+ (0.4%+0.2%×Kfreq)×FS <sup>-2</sup>				
Phase degree	Range	0-360°				
	Resolution	1°				
	Accuracy	±1° (45-65 Hz)' <sup>5</sup>				
Frequency	Range	10-5000 Hz				
	Resolution	0.1 Hz				
	Accuracy	± 0.1%+0.1 Hz (10 Hz-999.9 Hz) / ± 0.1%+1 Hz (1 kHz-5 kHz) 4				
		Othe				
Interface		GPIB / USB / LAN	I / RS232 / CAN			

<sup>\*1</sup> The premise of meet voltage accuracy isSlow loop speed:10-100 Hz, Fast loop speed:10-5000 Hz;

<sup>\*2</sup> FS value, rms, lpk and P value are different for different models;

<sup>\*3</sup> The minimum voltage of THD test is Auto: 10 Vac, High: 20 Vac;

Maximum Distortion Test has maximum current to linear load inputting 125 Vac (Auto) and 250 Vac (300 V)

<sup>\*4</sup> The lowest voltage of frequency display accuracy is 30 Vac;

<sup>\*5</sup> The test premise is Fast;

<sup>\*6</sup> The minimum set voltage can not less than 50 Vdc;

<sup>\*7</sup> Idc for different models is diffenect, so is P, Vdc are change to 424 Vdc;

<sup>\*8</sup> The use range for maximum current under the paralleling state is 90%.



This information is subject to change without notice.
For more information, please contact ITECH.

www.itechate.com

# **Taiwan**

TEL: 03-668-4333 FAX: 03-667-6466

E-mail: taiwan@itechate.com.tw

# China

TEL: +86-25-52415098 FAX: +86-25-52415268 E-mail: info@itechate.com

