



Multi channel, accurate, flexible data loggers with smart features and connectivity


Overview

The Squirrel sq range of data loggers and software, offers you the ultimate experience in data logging through powerful performance, connectivity and innovative software. These next generation loggers boast multiple features to meet your business and applications needs.

The universal channels measure current, voltage, resistance and temperature. The digital channels automatically trigger or stop logging. Communication through a dedicated mobile app comes as standard via wireless 'bluetooth' as well as the ability to network data loggers through a communications hub, giving a host of remote operating options together with the powerful date capture. Get the right data, alerts and alarms when and where you want them.

Easy to use and easily programmed using the new squirrelview software. The new squirrel data loggers give you everything from standalone portable data logging to a fixed online monitoring system measuring many parameters, giving you instant data access.

Each logger has up to 8 differential channels and easily to extend using the new squirrel software and a communications hub, allowing up to 8 loggers to be linked and measure 64 differential channels or up to 128 single ended inputs. Designed for stacking, saving you space and giving you the option to use multi channel logging.



Small in size, big in capability

• Tough and technology lead loggers, designed to give fast and accurate data, store it safely and retrieve easily for precise reporting when you need it.

Squirrel sq loggers

sq16

The sq16 is our entry level logger with long battery life, making it ideal for portable applications and routine data logging applications. The logger can be started or stopped using the multi function button which displays logger status, this means a PC is not required to run the logger in situ. Store up to 250 million readings in the Squirrel's onboard memory and up to 6 logger configurations. Use the SD Card memory slot for grabbing measured data in the field or use the Squirrelview app or software to download and export your data.


Easy to use simple set-up and intuitive to use

Long battery life gives long life operation and portability

Tough casing and curved design ideal for environmental applications

Bluetooth and USB connectivity for multiple connection choices

SD memory card for ease of data transfer



Powerful performance, meets your application needs

• Portable monitoring, environmental applications, vehicle and transport applications and general industrial monitoring.

sq16plus


The sql6plus boasts more advance technology, giving faster logging speeds. With a 3 and 4 wire PT resistance probe support, you get the best accuracy in temperature measurement.

Game changing accuracy with precise data capture technology

Network ready plug and play

Remote monitoring with data capture anywhere and anytime via desktop or mobile device

Channel expansion up to 128 channels



Game-changing data accuracy, empower your industry

• Pharmaceutical, thermal mapping, aerospace, automotive, quality control and compliance monitoring.

Squirrel sq loggers

sq16pro


The sql6pro is our most advanced logger and comes with a combined communications hub. It's heavy on features, with all the benefits of the sql6plus for complete connectivity. You get to work remotely and transfer your data easily.

Network ready plug and play

Remote monitoring data capture anywhere and anytime via desktop or mobile device

Channel expansion up to 128 channels

Instant notification of temperature excursions



Innovative software, designed for any application

• Building monitoring i.e. IAQ, on line data across large sites, critical temperature monitoring in the cold chain, validation, seamless data integration.

Mobile app

The mobile app has been designed to interface with the loggers using bluetooth or via a WiFi connected network and works on Android/iOS.



Squirrelview software

Easily programmed using the all-new Squirrelview software and all-new Squirrel sq data loggers, you get instant access to jam-packed features. Everything from standalone portable data logging, to a fixed online monitoring system measuring a host of parameters and instant data access.

Squirrelview lets you to set up the logger and start recording in a few clicks. Whatever your level of data logging experience, set up simple or advanced acquisitions, record, view and analyse your data quickly and easily.

Powerful and easy to use functionality for complete analysis and configuration

Upgrade your system channel expansion links loggers and combines data from each logger model

CFR 21 part 11 basic and fully featured advanced versions of the software with analysis

sqhub



The sqhub is our all-new communications gateway, giving connectivity between loggers and a whole host of networking possibilities. WIFI, Ethernet, Open Thread, Lora and 4G connections means, online data from a network of loggers can be accessed instantly. With alerts, alarms and automated data forwarding, the sqhub makes it simple to access the data you want when you want it. The sqhub gives scalability, putting you in control of multiple data loggers and inputs.

Smart technology, simple to control

• Innovative software and hardware solutions designed to help you control your process, your budget and your time.

Squirrel sq loggers

Specifications

	sq16	sq16 plus	sq16 pro
	basic	advanced	advanced with internal hub
No of channels diff	8	8	8
No of channels single ended	16	16	16
Channel expansion	NO	YES up to 128 channels*	YES up to 128 channels
2 wire resistance	YES	YES	YES
3/4 wire resistance	NO	YES	YES
Differential voltage	-30 to 30V	-60 to 60V	-60 to 60V
1/4, 1/2 & full bridge	YES	YES	YES
Single ended DC	YES	YES	YES
Differential DC	YES	YES	YES
Current Loop (4 20mA)	YES	YES	YES
Themocouple S.E and diff B, C, D, J, K, N, R, S and T	YES	YES	YES
Thermistor Grant & user defined	YES	YES	YES
Digital state input channels	YES	YES	YES
Digital alarm outputs	YES	YES	YES
Ref junction temperature	YES	YES	YES
Scan intervals	0.1 sec to 24 hrs	0.01 sec to 24 hrs	0.01 sec to 24 hrs
Internal ref temp accuracy	better than 0.1°C over range 5-40°C	better than 0.1°C over range 5-40°C	better than 0.1°C over range 5-40°C
Fast channels	up to 8Hz	up to 100Hz x2 channels	100Hz x 2 channels
Calculated channels	16	16	16
SDI-12	NO	YES	YES
Meter mode (via smartphone)	YES	YES	YES
Battery life	up to x days sampling all channels once per second	up to x days sampling all channels once per second	up to x days sampling all channels once per second
External power	8 to 38 V dc at 100mA when connected to an external supply	8 to 38 V dc at 100mA when connected to an external supply	8 to 38 V dc at 100mA when connected to an external supply
Sensor power output	8 to 38 V dc at 100mA when connected to an external supply	8 to 38 V dc at 100mA when connected to an external supply	8 to 38 V dc at 100mA when connected to an external supply
Memory	x 4GB	x 4GB	x 4GB
Operating environment	-30 to +65°C, 0 to 95% RH (non condensing)	-30 to +65°C, 0 to 95% RH (non condensing)	-30 to +65°C, 0 to 95% RH (non condensing)
USB	YES	YES	YES
Micro SD	YES	YES	YES
Bluetooth	YES	YES	YES
Ethernet	NO	NO	YES
WiFi	NO	NO	YES
Open Thread	NO	NO	YES
4G	NO	NO	YES
Lora	NO	NO	YES
Dimensions	257mm x 206mm 57.3mm	257mm x 206mm 57.3mm	257mm x 206mm 57.3mm
Weight	1.5 kg	1.5 kg	1.5 kg



Contact us today

Grant Instruments (Cambridge) Ltd 29 Station Road, Shepreth, Cambridgeshire, SG8 6GB

- w. www.grantinstruments.comt. +44 (0) 1763 260 811e. salesdesk@grantinstruments.com
- ■ GrantInstrument
- n grant-instruments-cambridge-Itd